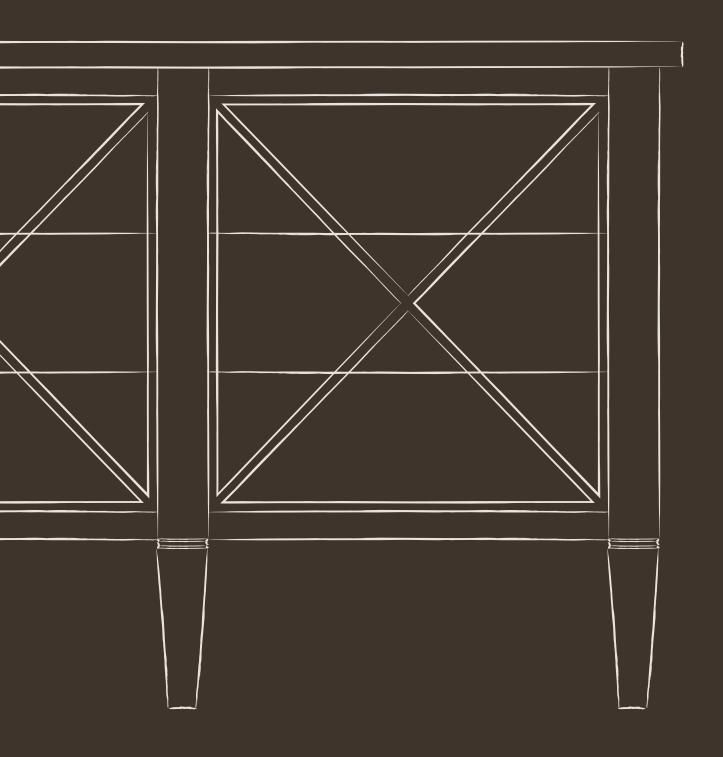
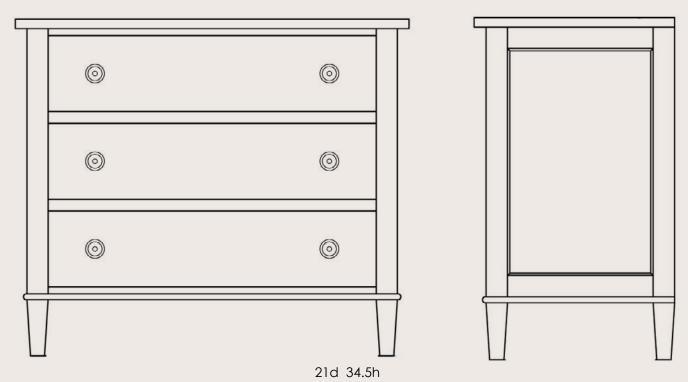
# VANITIES



WOODLAND

### AURELIA VANITY



False top drawer front. Bottom two half-drawers accommodate plumbing behind.

Please specify number of sinks to be installed on vanity.



## AURELIA VANITY



- \* Shown in Aged Linen-Heavy Burnished Chestnut Stain premium finish (upcharge)
- \* Countertop, vessel sink, faucet, and decorative hardware not included

### BRADFORD VANITY



21d 34.5h (middle cabinet height)

Open area behind glass doors to accomodate plumbing. Functional drawers.

Please specify number of sinks to be installed on vanity.



## BRADFORD VANITY



### BROOKLYN VANITY



21d 34.5h

False top drawer front. Bottom half-drawer accommodates plumbing behind.

Solid bottom shelf. Please specify number of sinks to be installed on vanity.

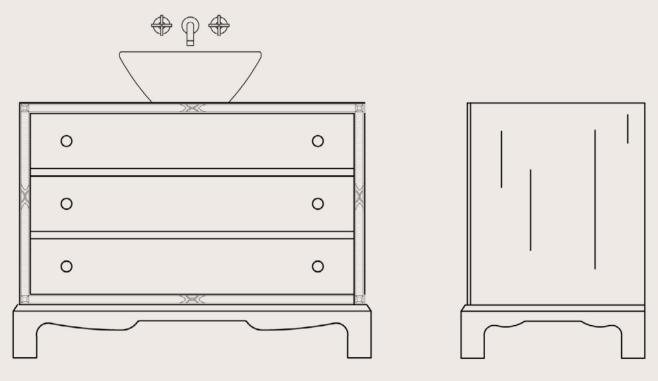
\*Countertop and hardware NOT included. See 'Woodland Vanity Program' page at end for info on dimensions.



## BROOKLYN VANITY

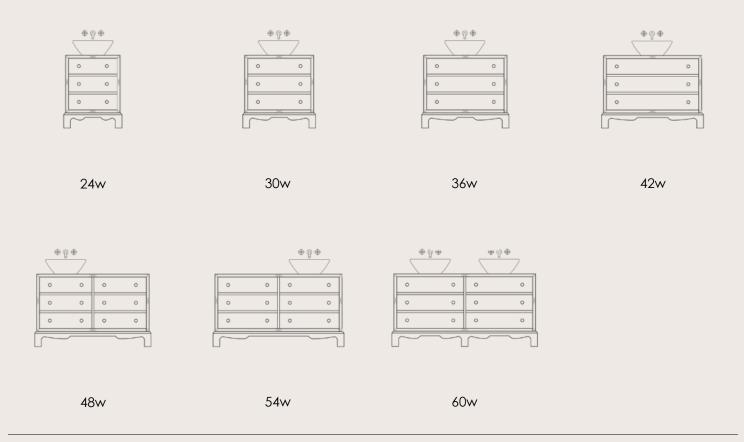


### 229 CELANO VANITY




21d 30.5h

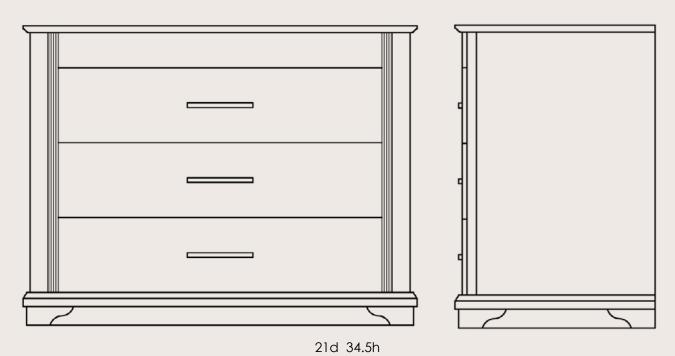
False top drawer front. Bottom two half-drawers accommodate plumbing behind. Please specify number of sinks to be installed on vanity.




## 229 CELANO VANITY



### CORDELL VANITY




False top-drawer front. Bottom two half-drawers accommodate plumbing behind. Please specify number of sinks to be installed on vanity.




## CORDELL VANITY



### DELPHINE VANITY







21d 34.5h

Open area with one shelf behind two bottom doors.

Please specify number of sinks to be installed on vanity.

\*Countertop and hardware NOT included. See 'Woodland Vanity Program' page at end for info on dimensions.










24w

30w

36w

42w





48w

54w

## DELPHINE VANITY



- \* Shown in Pietro- Crema premium finish (upcharge)
- \* Countertop, sink, faucet, and decorative hardware not included.
- \* Open space with one shelf behind two doors

### EASTHAM VANITY



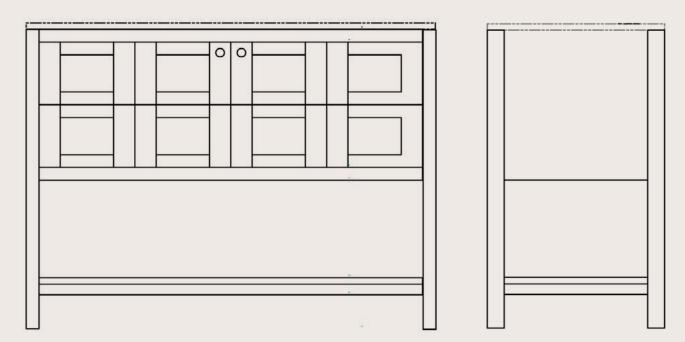
21d 34.5h

False top drawer front. Open space behind two bottom doors.

Please specify number of sinks to be installed on vanity.



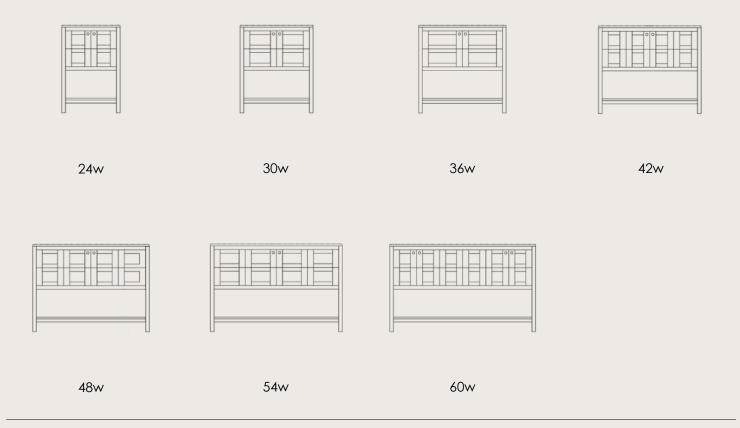
### ELANOR VANITY




21d 34.5h

Two doors with open space behind to accommodate plumbing and provide storage. Solid shelf on bottom.

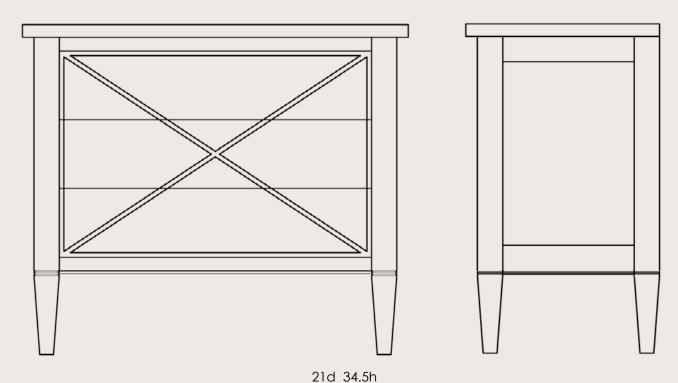
Please specify number of sinks to be installed on vanity.



## ELANOR VANITY




### ELLIS VANITY



False top drawer front. Bottom two half-drawers accommodate plumbing behind.

Please specify number of sinks to be installed on vanity.




## ELLIS VANITY



### ESPLIN VANITY





21d 34.5h

Open space behind two doors. Two pull-out solid wood bins on solid bottom shelf.

Please specify number of sinks to be installed on vanity.

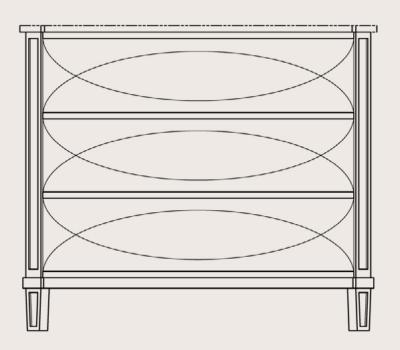


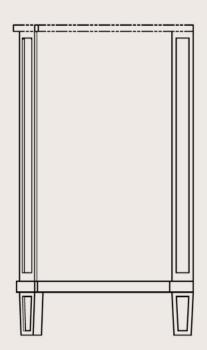
## ESPLIN VANITY



- \* Shown in Classic- Iron Ore cabinetry finish (frame) and Classic- Polveroso cabinetry finish (bins)
- \* Countertop, sink, faucet, and decorative hardware not included.

### HANLON VANITY





21d 34.5h

False top drawer front. Bottom two half-drawers accommodate plumbing behind.

Please specify number of sinks to be installed on vanity.

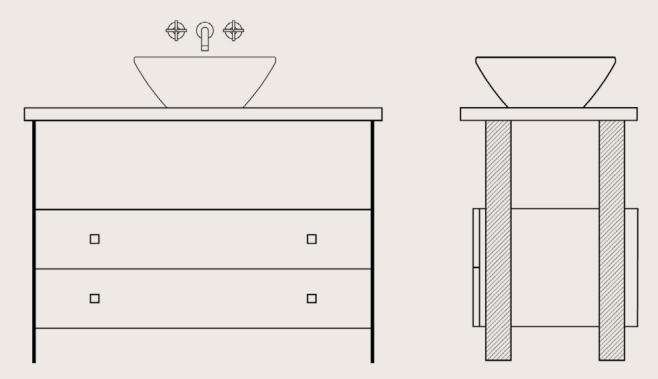


## HANLON VANITY



- \* Shown in Ravello- Anew Gray paint finish
- \* Countertop, sink, faucet, and decorative hardware not included.

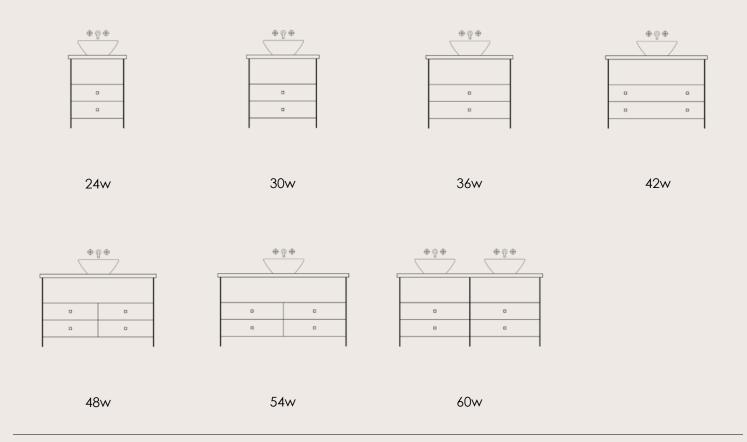
## LEOPOLD VANITY



21d 30.5h

Iron legs with two full drawers. Plumbing exposed below countertop.

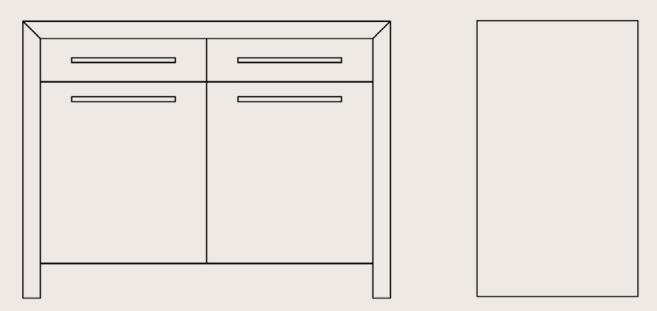
Please specify number of sinks to be installed on vanity.



## LEOPOLD VANITY



### MODESTO VANITY



21d Available in 30.5 or 34.5h

False top drawer on top. Open space behind bottom two doors.

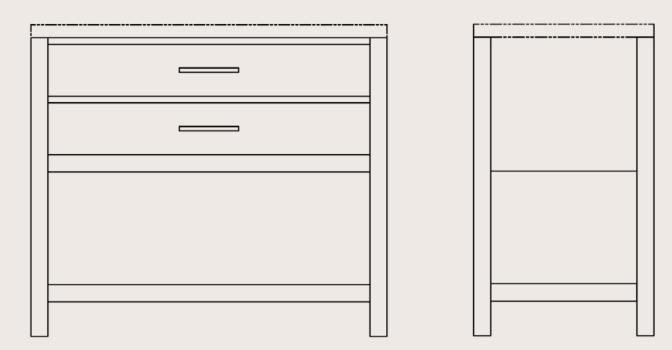
Please specify number of sinks to be installed on vanity.



## MODESTO VANITY



### NEWPORT VANITY



21d 34.5h

False top drawer front. Bottom half-drawer accommodates plumbing behind. Slatted bottom shelf.

Please specify number of sinks to be installed on vanity.

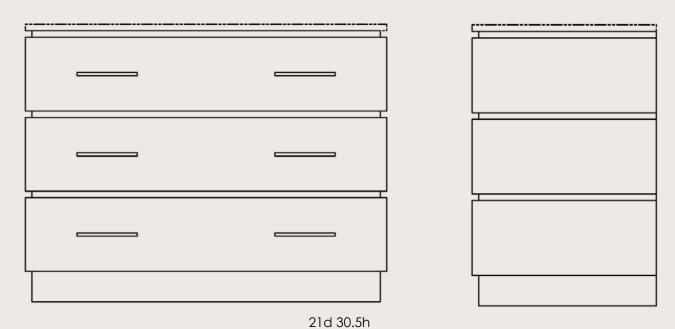


## NEWPORT VANITY



- \* Shown in Classic- Anew Gray finish
- \* Countertop, sink, faucet, and decorative hardware not included.
- \* Top middle Drawer is false/fixed, bottom drawer is a half-drawer to accomodate plumbing behind
- \* Full -depth functioning drawers on sides

## PRESTON VANITY



False top drawer front. Bottom two half-drawers accommodate plumbing behind.

Please specify number of sinks to be installed on vanity.

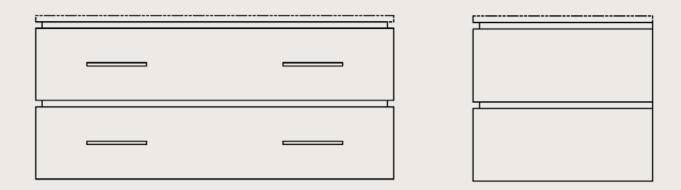
24w	30w	36w	42w
48w	54w	60w	

## PRESTON VANITY



- \* Shown here in Grigio-Antico premium finish (upcharge) with custom mirrored toe kick (upcharge)
- \* Countertop, vessel sink, faucet, and hardware not included

### PRESTON FLOATING VANITY



21d 18h

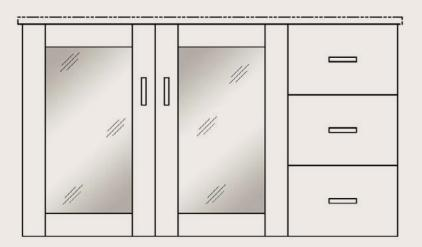
False top drawer front. Bottom half-drawer accommodates plumbing behind.

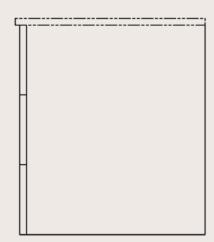
To be installed on wall "floating" off floor.

Please specify number of sinks to be installed on vanity.

24w	30w	36W	42w
48w	54w	60w	

### REID FLOATING VANITY





21d 24h

Open space behind doors. Functional drawers.

To be installed on wall "floating" above floor.

Please specify number of sinks to be installed on vanity.

\*Countertop and hardware NOT included. See 'Woodland Vanity Program' page at end for info on dimensions.









24w

30w

36w

42w








48w

54w

60w


## REID FLOATING VANITY



### RINALDO VANITY



False top drawers. Open space behind bottom two doors. Please specify number of sinks to be installed on vanity.

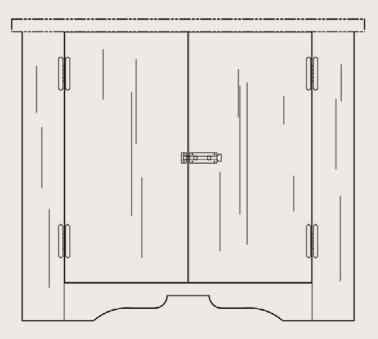



## RINALDO VANITY



- \* Shown here in custom wire-brushed oak finish (upcharge)
- \* Countertop, vessel sink, faucet, and hardware not included

### WATSON VANITY





21d 34.5h

Open space with one shelf behind two doors.

Please specify number of sinks to be installed on vanity.

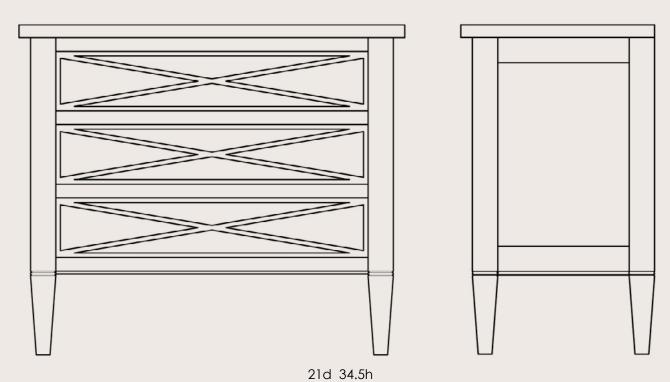


## WATSON VANITY



- \* Shown in Aged Linen-Heavy Burnished Chestnut Stain premium finish (upcharge)
- \* Countertop, vessel sink, faucet, not included
- \* Decorative latch included

### WEXFORD VANITY



False top-drawer front. Bottom two half-drawers accommodate plumbing behind. Please specify number of sinks to be installed on vanity.

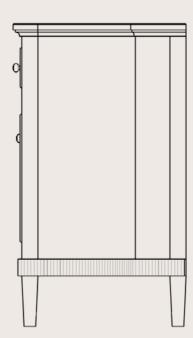


## WEXFORD VANITY



### WHITACRE VANITY

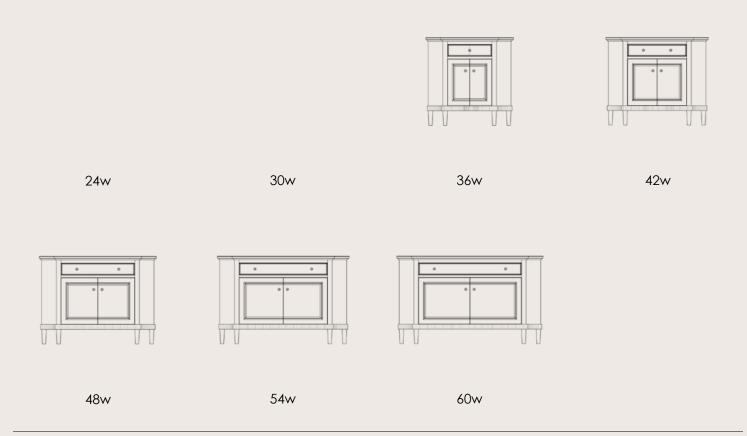




21d 34.5h

False top drawer front. Open space behind two bottom doors.

Please specify number of sinks to be installed on vanity.



## WHITACRE VANITY



- \* Shown in Ravello- Anew Gray paint finish
- \* Countertop, vessel sink, faucet, decorative hardware not included.

#### **CLASSIC PAINTS**



\*Any requests for a variation of wood species, color or coating is a custom order and needs to be custom quoted.

\*Please see Vanity Program info page at the end of this booklet for disclaimer information on color accuracy of Woodland finishes.

Classic Sable Maple

#### **PAINTS**



\*Any requests for a variation of wood species, color or coating is a custom order and needs to be custom quoted.

\*Please see Vanity Program info page at the end of this booklet for disclaimer information on color accuracy of Woodland finishes.

#### Woodland Vanity Program

- Countertops, sinks, faucets (fixtures, decorative hardware-pulls, knobs) are NOT included.
- Dimensions listed are for cabinet box. Countertops (not included), applied moldings, feet, etc. that extend past box are NOT included in those dimensions. Upon request, a PDF file can be provided that give those specific dimensions. Please make sure that you allow enough room for those vanities that have features which extend past the box.
- Interiors are pre-finished maple or birch ply, determined by availability.
- All vanities include soft-close door hinges and drawer slides.
- Drawers are solid maple with dovetail joints.
- Base price is for Classic Paints or Classic Stains. Any other Woodland finish will incur a percentage upcharge based on the wood species required or additional process time for that finish.
- Any modification to the standards (size, interiors, finishes, etc.) will be custom quoted and will require additional time for the quote to be processed. Please contact your sales representative or Woodland customer service (208)523-9006 for more information.
- Please specify number of sinks to be installed on vanity.

#### \*Disclaimer on Woodland finishes

Due to light conditions and color settings on your monitor/device, finish thumbnail images are only a representation of the finish and may vary from the actual finish. Please order a strikeoff or ask to see marketing samples to ensure a closer color accuracy. Even then, stained or painted finishes may vary 10% due to variations in wood tone.

